Original Article

Effect of Tobacco smoke on Thyroid Hormone level in males - A prospective study in western Uttar Pradesh

Dr. Sanjay Sahay

Associate Professor, Department of TB and Respiratory.

Teerthankar Mahaveer Medical college , Moradabad, Uttar Pradesh. India

Corresponding author: Dr. Sanjay Sahay

Abstract:

Background: Cigarette smoking is a well-known risk factor for chronic respiratory illness leading to increase morbidity and mortality. Association between smokers and coronary heart diseases and many other malignancies have been well established. However its impact on thyroid gland and thyroid hormone level has been inconsistent. We aim to evaluate the serum thyroid hormone level in male smokers from rural are of Durg district and compare this with ex-smokers and persons who never smoked.

Material and Method: study comprised of 150 males who has attended our chest OPD or admitted in the chest & TB ward of Teerthankar Mahaveer Medical college & hospital Moradabad, UP. Fasting serum T₃, T₄ and TSH level were measured in smokers, non smoker and ex-smoker and their relationship observed.

Results and conclusions: Serum T₃ and T₄ levels were found to increased in smokers than in non smokers and ex smokers while serum TSH level were reduced in smokers as compared to ex smokers and individuals who never smoked.

Keywords: Thyroid, TSH, Smoking

INTRODUCTION:

Apart from chronic respiratory illness smoking do effect other systems in our body either directly or indirectly. Earlier studies have documented association between smoking and Grave's disease and Grave's opthalmopathy also termed as endocrine opthalmopathy ¹. Ample evidences are reported to have effect of tobacco on human endocrine system. Tobacco has multiple effect on hypothalamic pituitary thyroid axis and functions of thyroid gland. Tobacco smoking modifies almost all the functions of thyroid gland ². Results from some studies have shown increased thyroid hormone levels in smokers then nonsmokers^{3,4} while other studies have not shown this result ^{5,6}.

METHODOLOGY:

It is a cross sectional observational study—comprised of 150 males from the local community who have attended our chest clinic in OPD or admitted in the chest and Tuberculosis department—of Teerthanker Mahaveer Medical college and hospital, Moradabad. After taking proper history—they were divided into current smoker, ex- smoker and non smoker, depending on their smoking habits. Smokers are individuals—who were smoking at the time of study. Ex-smoker or previous smokers are the those persons who were earlier smoker but has stopped smoking about more than one year back. While non smoker had not smoked earlier neither had taken any form of tobacco. Male individual between 20-60 yrs of age were included. Procedure and objective of the test were explained to the participants in detail and written consent taken. Also approval from the ethnic—committee of the college obtained. Physical examination of all the subjects were done for presence of thyroid enlargement, tenderness or nodules . individual with history of

thyroid enlargement, history of taking antithyroid drugs, steroid intake or thyroid surgery were excluded. also persons having chronic illness like Diabetes, Hypertension having chronic liver and kidney were excluded from the study group. Following overnight fast, blood obtained from all individual and subjected for TT₃, TT₄ and TSH level measurement. Result thus obtained were collected and analyzed.

OBSERVATION:

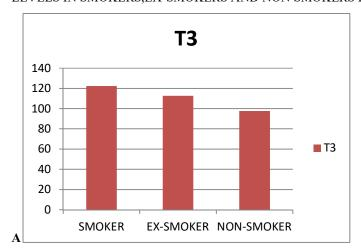
Mean total serum T_3 concentration level was higher among smokers than other two groups (122.3 vs. 112.7) and (122.7 vs. 97.6). Total serum T_4 between smokers and ex-smokers appears to be higher than non smokers.

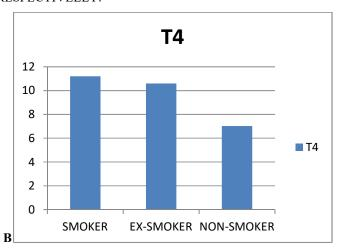
On the other hand total serum TSH level in smokers and former smokers found to be low normal (1.35 vs0.84) as compared to smokers which happened to be on the higher side of normal.

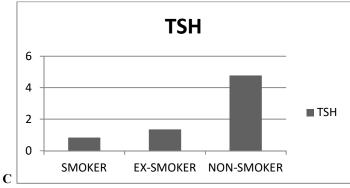
TABLE-1: MEAN HORMONE CONCENTRATION OF TOTAL TRIIDOTHYRODIN, THYROXIN AND THYROID STIMULATING HORMONE IN SMOKERS, EX SMOKERS AND NON SMOKERS.

INVESTIGATION	SMOKER (n-50)	EX-SMOKER(n-50)	NON-S MOKER(n-50)
T3	122.3	112.7	97.6
T4	11.2	10.6	7.02
TSH	0.84	1.35	4.77

GRAPH 1- A to C: COMPARISON OF TRIIDOTHYRONIN, THYROXIN AND THYROID STIMULATING HORMONE LEVELS IN SMOKERS, EX-SMOKERS AND NON SMOKERS RESPECTIVELLY.







DISCUSSION:

Of more than 7000 compounds which constitutes the chemical nature of cigarette smoke around more than 150 are carcinogenic in nature and they do alter the physiological state of the individual. The effect of cigarette smoke on thyroid hormone level, perhaps related to many toxins including Thiocyanate, 2,3 hydroxy pyridine, 3,4- benzpyrene and hydroxyquinones, present in tobacco smoke^{8,9}. Thiocyanate is the major component of the smoke believed to be responsible for alteration in the thyroid function. It is a derivative of hydrogen cyanide with a half life of more than 6 days^{3,10}. Thiocynate appears to inhibit iodine uptake, transport and organificaion and thereby inhibiting thyroid hormone synthesis¹¹. 2,3 hydroxypyridine inhibit T₄ deiodination by limiting iodothyronine deiodinase activity and hence temporarily elevate T₄ level ^{12,13} although, thyroxine deiodination may be accelerated by 2,3 benzpyrene another compound in tobacco smoke¹⁴. Hydroxyquinones, impairs degradation of T4 reslting in elevating its serum concentration by increasing intracellular calcium level¹⁵. Smoking cigarette causes hypoxia and resulting free radical injury do effect thyroid gland function ^{16,17}. Smoking may promote inflammatory process by increasing IL-1 thus contribute to auto- immune thyroiditis 18. Balfour as early as 1989 showed that nicotine was a potent activator of humen platelate antigen(HPA). It mimics the effect of acetylcholine at selected central nicotinic acetylcholinergic receptors causing sympathetic activation thereby causes thyroid secretion. Thus, tobacco smoke have dual mode of action on thyroid gland, direct suppression by thiocyanate along with indirect activation through the HPA². It thus appears that there are different mechanism and pathways through which tobacco smoke impart its action on thyroid gland directly or indirectly. Our study demonstrated that current smokers have higher serum TT₃ and TT₄ level than the persons who have never smoked. Mean serum TT₃ and TT₄ appears to be slightly higher in subjects who have stopped smoking more than one year back. However mean serum TSH value found out to be lower in smokers in comparison to ex-smokers or the persons who never smoked. Similar result have been observed by Chester Fisher et al¹⁹ who has performed his work with Vietnam era male U.S. army veterans by measuring their T₄, FTI and TSH level. Studies conducted by MelanderA et al ²⁰ however found increase TT4, rT3 but normal T3 levels. Whereas studies conducted by Karakaya A et al 3 and Lios et al 21 have reported only increased in T₃ level without any change in T₄ level. Jorde R et²² all have concluded higher values for free T₃ (fT₃) and free T₄ (fT₄). Decrease level of both T₃ and T₄ was observed by Sepkovic DW ⁶ et al. Serum TSH level however found to lower in most of the studies done by Ericsson et al²³, Joffe RT and Levitt AJ 1988 ²⁴ and others in smokers in comparison to ex-smoker and non smokers, as indicated in our study as well. Some studies conducted by Hegedus L .et al 1985 and Petersen et al 1991 concluded no difference in thyroid hormone level among smokers and non smokers2. One study conducted on Norwegian population ,author reported prevalence of overt hyperthyroidism was higher in smokers as compared to non smokers²⁵. Association of smoking with subclinical hypothyroidism have shown lower prevalence rate in one study conducted by Cho NH et al²⁶. in non iodine deficient normal Korean population.

CONCLUSION:

It is thus clearly evident that functions of the thyroid gland do get effected by smoking habits although different studies have shown inconsistent results. Like many studies, our study do have several potential biases making us unable to generalized the result. Firstly, study group is small mostly consist of males from rural background who either smoke biddies or cigarette but other form of tobacco consumption like hookah, chewing tobacco were not included. Also, division of group into smokers, ex-smokers and non smokers were done on self reporting smoking status. Biomarkers for cigarette smoke exposure like serum cotinine level couldn't be measured. In spite of all these bias, alteration in serum thyroid hormone level in smokers without abnormal thyroid

Indian Journal of Basic and Applied Medical Research; December 2017: Vol.-7, Issue-1, P. 655 - 659

gland in clinical examination may be related to direct effect of smoking on thyroid gland. Further studies however needed to confirm this conclusion.

REFERENCES

- 1.Bartalena L, Martino E. et al. More on smoking habit and grave's opthalmopathy. Journal of Endocrinological Investigation . 1989, 12:733-737.
- 2. Yatan pal singh Balhara et al. Impact of tobacco on thyroid function. Journal of Thyroid research & Practice. Jan-april 2014. Vol 11.issue 1.
- 3. Karakaya A ,Tunsel N et al. influence of cigarette smoking on thyroid hormone level. Human toxicol 1987: 6:507-509.
- 4. Eden S, Jagenburg R et al. Thyroregulatory changes associated with smoking in 70yrs old man. Clinical Enocrinol 1984,21: 605-610.
- 5. Christensen SB et al. Influence of cigarette smoking on goiter formation, thyroglobulin and thyoid hormone level in women. Journal of clin.endocrnol metabolism.1984,58:615-618.
- 6. Sepkovic DW et al. thyroid activity in cigarette smoker. Arch. Internal medicine. 1984, 144:501-503.
- Fowles J, Dybing E. Application of toxicological risk assessment principals to chemical constituents of cigarette smoke. Tobacco control.2003.12:424-430.
- 8. Us public health services. Smoking & health. A report of surgeon general Washington DC. US Deptt. of health education and welfare. 1984.
- 9. Neurath GB. Recent advances in knowledge of chemical composition of tobacco smoke. The chemistry of tobacco and tobacco smoke. New york penum press. 1972, 77-97.
- 10. Leung M et al. environmental perchlorate and thiocyanate exposure and infant serum thyroid function . Thyroid.2012,22:938-943.
- 11. Fukayama H, Nasu M et al. Examination of antithyroid effect of smoking product in cultured Thyroid follicle. Only Thiocyanate is a potent antithyroid agent. Acta Endocrinol. (copenh) 1992,127:520-525.
- 12. Sugawar M et al. Antithyroid effect of 2,4,dihydroxpyridine in vivo & vitro. Proc.Soc. Exp. Biol. Med. 1982,170:431-435.
- 13. Lee CP, Christie GS et al. Antithyroid & antiperoxidase activity of some isometric dihydroxypyridin. Thyroid research viii. Canberra, Australian academy of science 1980.
- 14. Kyerematen GA et al. Metabolism of nicotine by Hepatocytes. Biochem.pharmacol.1990,40:1747-55
- 15. Orrenius S, Mconkey DJ et al. Role of ca⁺⁺ in toxic cell killing. Trends in pharmacology science. 1989, 10: 281-285.
- 16. Bartelsen JB et al. Cigarette smoking & Thyroid. Thyroid 1994,4: 327-331.
- 17. Kreiger N et al. cigarette smoking and risk of thyroid cancer. Eur. Jour. of cancer. 2000, 36: 1969-73.
- 18. Francus T, Manzo G .et al. Two peaks of interleukin1 expression in human leukocytes cultured in Tobacco glycoprotein. J. Exp Med.1989,170: 327-332.
- 19. Chester L Fisher et al. cigarette smoking and thyroid hormone level in males.International journal of Epidemiology 1997,26: 972-977.

Indian Journal of Basic and Applied Medical Research; December 2017: Vol.-7, Issue- 1, P. 655 - 659

- 20. Melander A et al. Influence of smoking on thyroid activity. Acta Med scand 1981,209:41-43.
- 21. Lio S, Napolitano G et al. Role of smoking in Goitre morphology & thyrotropin response to TRH in untreated goitrous women. Jour. Of Endorinol invest.1989,12:93-97.
- 22. Jorde R. et al. Serum TSH level in smokers & nonsmokers. 5th Troms study.Exp. Clin. Endocrinol Diabetes. 2006, 114: 343-347.
- 23.Ericussion UB, Lindgarde E. Effect of cigarette smoking on thyroid function and prevalence of goiter Thyrotoxicosis & autoimmune thyroiditis. J. Internal Medicine. 1991, 229:67-71.
- 24. Joffe RT, Levitt AJ. Effect of cigarette smoking on thyroid function in depressed patients. Neuropsychobiology 1988,20:12-14.
- 25. Asvold BO, Bjro T et al. Tobacco smoking and thyroid function. A population based study. Arch Intern Med. 2007,167 :1428-32.
- 26. Cho NH et al. Interaction between cigarette smoking and iodine intake and their impact on thyroid function Clin. Endocrinol (oxf) 2010,73: 264-70.